Down Syndrome by Birth Order & Mom's Age

by Milo Schield

Member: International Statistical Institute US Rep: International Statistical Literacy Project Director, W. M. Keck Statistical Literacy Project

Slides and Data at: www.StatLit.org/ pdf/2017-Schield-Downs-Syndrome-Slides.pdf xls/2017-Schield-Downs-Syndrome-Data.xlsx Down Syndrome

Each person has 23 chromosome pairs. Chromosomes are small "packages" of genes. Down syndrome is a defect in chromosome 21.

Down syndrome is a genetic defect. It is not the most common genetic defect. It is #3 after cystic fibrosis & Huntington's disease.

About 6,000 US babies/year have Down syndrome.



Down Syndrome: Common Health Problems

- Hearing loss (up to 75%)
- Obstructive sleep apnea (between 50 -75%)
- Ear infections (between 50 -70%)
- Eye diseases like cataracts (up to 60%) Heart defects present at birth (50%)

Disease: Symptoms with a definite cause.

Syndrome: Symptoms without a definite cause.

Usage may linger after cause is identified.



Down Syndrome Adults: Intelligence & Behavior

Average *IQ* of *Down syndrome* adult: 50: the mental ability of a 9-year-old Down syndrome kids: slower to speak.

Down-syndrome child-behavior problems:

- · negativity, impulsivity,
- · oppositional behavior, inattention,
- noncompliance, and disobedience, especially as they get older.

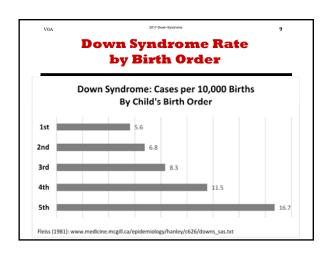


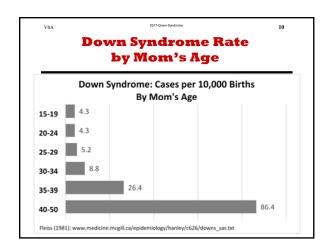
Average Survival Age and Sex Ratio

Due to advances in medical technology, individuals with Down syndrome are living longer.

- · Before antibiotics, average survival age was nine.
- · With antibiotics, average survival age was 19.
- · With antibiotics and corrective heart surgery, 80% of adults with Down syndrome reach age 60.

Among infants with Down syndrome, males are 24% more prevalent than females. Among moms 20-24, the male-female sex ratio is 1.73. The sex-ratio decreases as the age of the mother increases.





Down Syndrome Rates: Combine into Two Groups

Combine birth orders into two groups. Combine mom's ages into two groups.

Conceptually simpler. Facilitates simple arithmetic comparisons.

Check conditions for Simpson's paradox

Down Syndrome Rate by Birth Order and Mom's Age Down Syndrome: Cases per 100,000 births Child's Birth Order Mom's Age 1st-3rd 4th-5th Total 15-34 5.3 5.4 35-50 35.1 40.6 38.7 Total 6.8 Fleiss (1981): www.medicine.mcgill.ca/epidemiology/hanley/c626/downs_sas.txt Later children are twice as likely to have

Down syndrome as [are] earlier children. Older moms are seven times as likely to have

Down syndrome child as [are] younger moms.

35-50

15-34

Down Syndrome Rate by Birth Order and Mom's Age

	Child's Birth Order		
Mom's Age	1st-3rd	4th-5th	Total
15-34	5.3	6.0	5.4
35-50	35.1	40.6	38.7
Total	6.8	14.4	9.0

Later children are 112% more likely to have Down syndrome than [are] earlier children.

Among younger moms, later children are 14% more likely to have Down syndrome than earlier children.

Among older moms, later children are 16% more likely to have Down Syndrome than earlier children.

Down Syndrome Rate: Controlling for Moms Age

	Child's Birth Order		
Mom's Age	1st-3rd	4th-5th	Total
15-34	5.3	6.0	5.4
35-50	35.1	40.6	38.7
Total	6.8	14.4	9.0

Before controlling for Mom's age, "Later children are 112% more likely to have Down syndrome than earlier children [more than twice as likely as earlier children].

After controlling for mom's age, "Later children are 14 to 16% more likely to have Down syndrome than earlier children.

Down Syndrome Cases:

Association between birth order and mom's age.

Down Syndrome: Cases		Child's Birth Order	
Mom's Age	1st-3rd	4th-5th	Total
15-34	1,008	363	1,371
35-50	368	790	1,158
Total	1,376	1,153	2,529

Earlier children: more likely to have younger moms. Later children: more likely to have older moms.

Mom's age confounds influence of birth order on chance of a child having Down syndrome.

Down Syndrome Rate by Birth Order and Mom's Age Down Syndrome: Cases per 10,000 Births by Birth Order and Mom's Age

Down Syndrome: Most Common vs. Most Likely

54% of children with Down syndrome are born to women under 35 years of age.

Children with Down syndrome are most *common* for Moms *under* 35 years old.

Children with Down syndrome are most *likely* for Moms *over* 35 years old.

Conclusion

Fleiss (1981): www.medicine.mcgill.ca/epide

Being a statistician involves searching for the strongest – the most fundamental – factors that influence an association.

Ignoring stronger factors can lead to Simpson's paradox or simply misunderstanding the relevant statistical associations that might better serve as a basis for identifying causal connections.

Down Syndrome by Birth Order & Mom's Age

by Milo Schield

Member: International Statistical Institute US Rep: International Statistical Literacy Project Director, W. M. Keck Statistical Literacy Project

Slides and Data at: www.StatLit.org/ pdf/2017-Schield-Downs-Syndrome-Slides.pdf xls/2017-Schield-Downs-Syndrome-Data.xlsx

Down Syndrome

Each person has 23 chromosome pairs.

Chromosomes are small "packages" of genes.

Down syndrome is a defect in chromosome 21.

Down syndrome is a genetic defect.

It is not the most common genetic defect.

It is #3 after cystic fibrosis & Huntington's disease.

About 6,000 US babies/year have Down syndrome.

Down Syndrome Kids





Down Syndrome: Common Health Problems

- Hearing loss (up to 75%)
- Obstructive sleep apnea (between 50 -75%)
- Ear infections (between 50 -70%)
- Eye diseases like cataracts (up to 60%) Heart defects present at birth (50%)

Disease: Symptoms with a definite cause.

Syndrome: Symptoms without a definite cause. Usage may linger after cause is identified.

Down Syndrome Kids



Down Syndrome Adults: Intelligence & Behavior

Average IQ of Down syndrome adult: 50: the mental ability of a 9-year-old Down syndrome kids: slower to speak.

Down-syndrome child-behavior problems:

- negativity, impulsivity,
- oppositional behavior, inattention,
- noncompliance, and disobedience, especially as they get older.

Some Down Syndrome Kids Excel



Actors:

Chris Burke played Corky in *Life Goes On*

Lauren Potter plays Becky Jackson on *Glee*



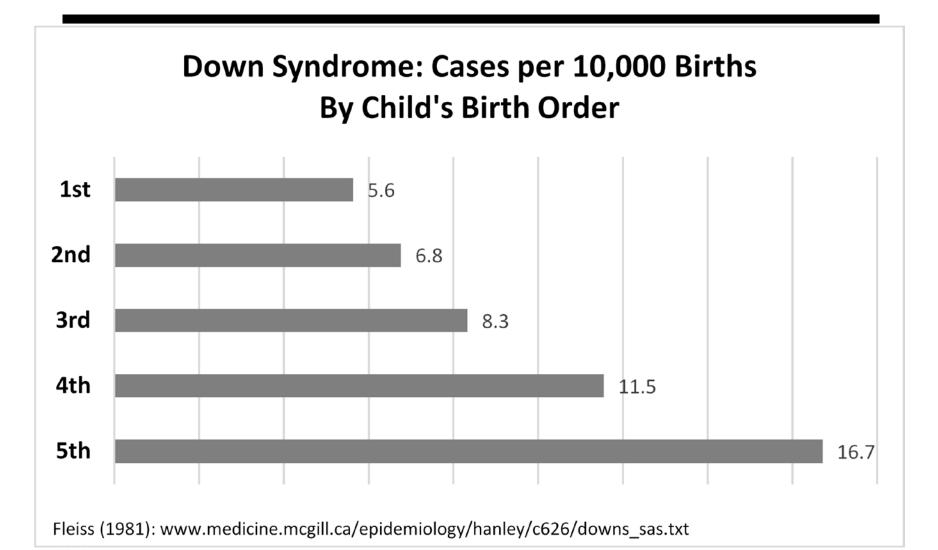
Average Survival Age and Sex Ratio

Due to advances in medical technology, individuals with Down syndrome are living longer.

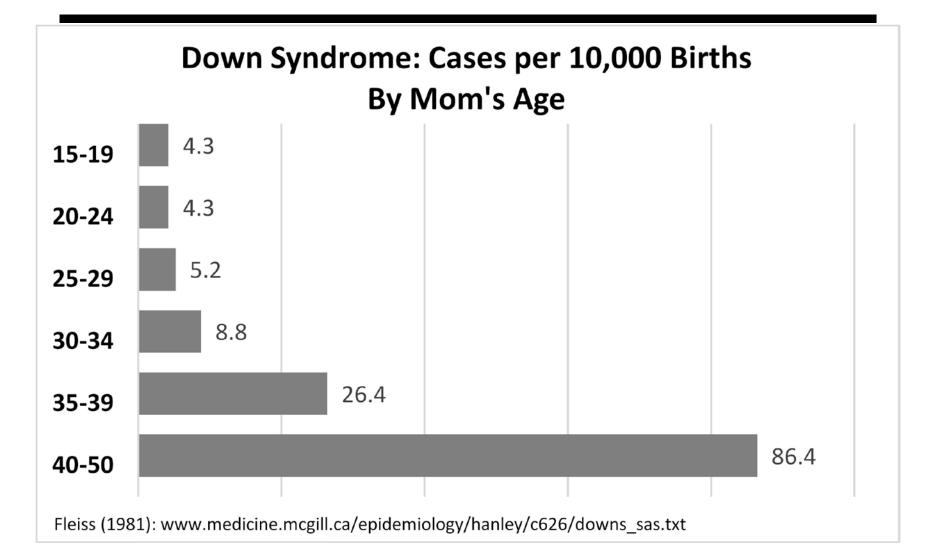
- Before antibiotics, average survival age was nine.
- With antibiotics, average survival age was 19.
- With antibiotics and corrective heart surgery, 80% of adults with Down syndrome reach age 60.

Among infants with Down syndrome, males are 24% more prevalent than females. Among moms 20-24, the male-female sex ratio is 1.73. The sex-ratio decreases as the age of the mother increases.

Down Syndrome Rate by Birth Order



Down Syndrome Rate by Mom's Age



Down Syndrome Rates: Combine into Two Groups

Combine birth orders into two groups. Combine mom's ages into two groups.

Conceptually simpler.

Facilitates simple arithmetic comparisons.

Check conditions for Simpson's paradox

Down Syndrome Rate by Birth Order and Mom's Age

Down Syndrome: Cases per 100,000 births			
	Child's Birth Order		
Mom's Age	1st-3rd	4th-5th	Total
15-34	5.3	6.0	5.4
35-50	35.1	40.6	38.7
Total	6.8	14.4	9.0

Fleiss (1981): www.medicine.mcgill.ca/epidemiology/hanley/c626/downs_sas.txt

Later children are twice as likely to have Down syndrome as [are] earlier children.

Older moms are seven times as likely to have Down syndrome child as [are] younger moms.

Down Syndrome Rate by Birth Order and Mom's Age

Down Syndron			
	Child's Birth Order		
Mom's Age	1st-3rd	4th-5th	Total
15-34	5.3	6.0	5.4
35-50	35.1	40.6	38.7
Total	6.8	14.4	9.0
Fleiss (1981): www.medicine.mcgill.ca/epidemiology/hanley/c626/downs_sas.txt			

Later children are 112% more likely to have Down syndrome than [are] earlier children.

Among younger moms, later children are 14% more likely to have Down syndrome than earlier children.

Among older moms, later children are 16% more likely to have Down Syndrome than earlier children.

Down Syndrome Rate: Controlling for Moms Age

Down Syndror			
	Child's Birth Order		
Mom's Age	1st-3rd	4th-5th	Total
15-34	5.3	6.0	5.4
35-50	35.1	40.6	38.7
Total	6.8	14.4	9.0
Fleiss (1981): www.medicine.mcgill.ca/epidemiology/hanley/c626/downs_sas.txt			

Before controlling for Mom's age, "Later children are 112% more likely to have Down syndrome than earlier children [more than twice as likely as earlier children].

After controlling for mom's age, "Later children are 14 to 16% more likely to have Down syndrome than earlier children.

Down Syndrome Cases:

Association between birth order and mom's age.

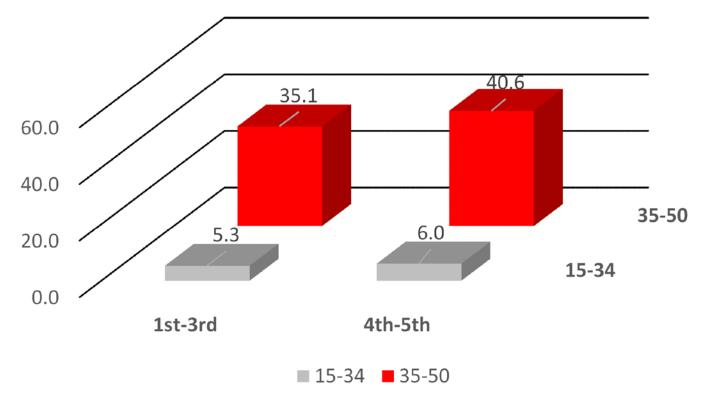
Down Syndrome: Cases		Child's Birth Order		
Mom's Age	1st-3rd	4th-5th	Total	
15-34	1,008	363	1,371	
35-50	368	790	1,158	
Total	1,376	1,153	2,529	

Earlier children: more likely to have younger moms. Later children: more likely to have older moms.

Mom's age confounds influence of birth order on chance of a child having Down syndrome.

Down Syndrome Rate by Birth Order and Mom's Age

Down Syndrome: Cases per 10,000 Births by Birth Order and Mom's Age



Fleiss (1981): www.medicine.mcgill.ca/epidemiology/hanley/c626/downs_sas.txt

Down Syndrome: Most Common vs. Most Likely

54% of children with Down syndrome are born to women under 35 years of age.

Children with Down syndrome are most common for Moms under 35 years old.

Children with Down syndrome are most *likely* for Moms *over* 35 years old.

Conclusion

Being a statistician involves searching for the strongest – the most fundamental – factors that influence an association.

Ignoring stronger factors can lead to Simpson's paradox or simply misunderstanding the relevant statistical associations that might better serve as a basis for identifying causal connections.